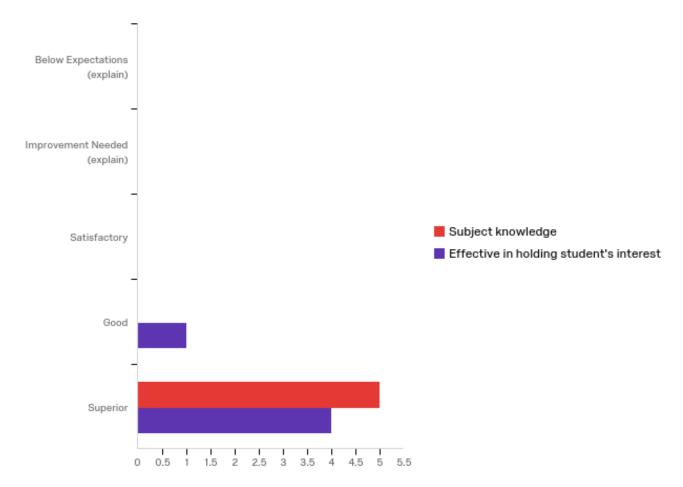
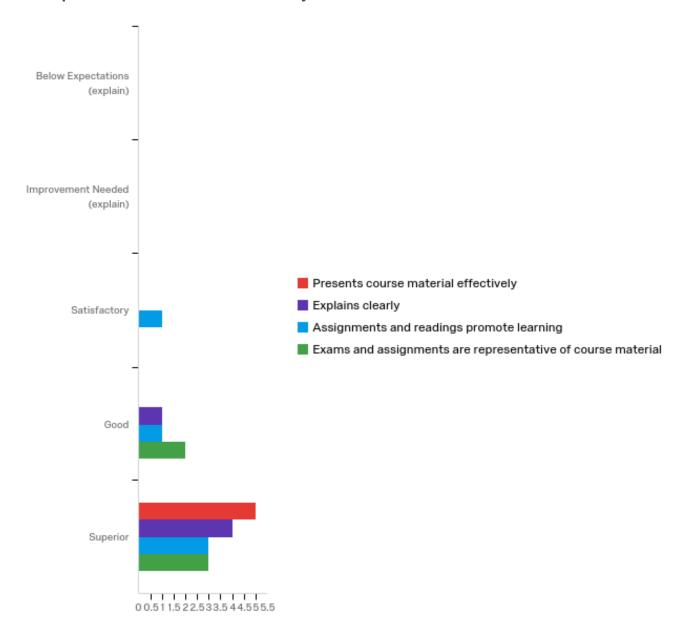
1 - Handling of Lecture



| # | Field | Minimum | Maximum | Mean | Std Deviation | Variance | Count |
|---|-----------------------------------------|---------|---------|------|---------------|----------|-------|
| 1 | Subject knowledge | 5.00 | 5.00 | 5.00 | 0.00 | 0.00 | 5 |
| 2 | Effective in holding student's interest | 4.00 | 5.00 | 4.80 | 0.40 | 0.16 | 5 |

| # | Question | Below Expectations (explain) | | Improvement Needed (explain) | | Satisfactory | | Good | | Superior | | Total |
|---|-----------------------------------------|------------------------------------|---|------------------------------------|---|--------------|---|--------|---|----------|---|-------|
| 1 | Subject knowledge | 0.00% | 0 | 0.00% | 0 | 0.00% | 0 | 0.00% | 0 | 100.00% | 5 | 5 |
| 2 | Effective in holding student's interest | 0.00% | 0 | 0.00% | 0 | 0.00% | 0 | 20.00% | 1 | 80.00% | 4 | 5 |

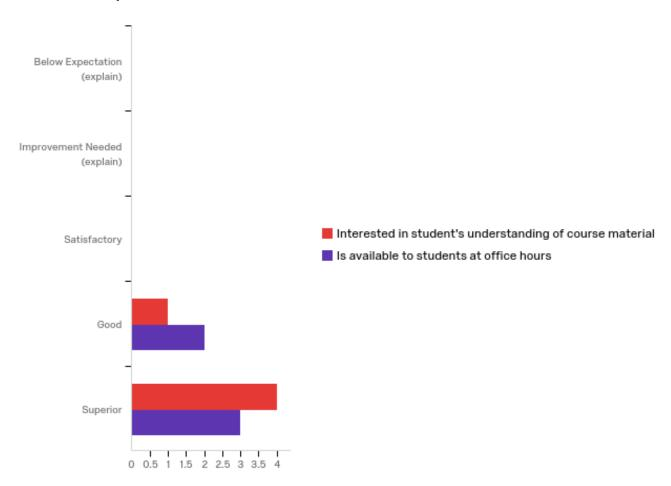
2 - Preparation & Presentation of Subject Matter



| # | Field | Minimum | Maximum | Mean | Std Deviation | Variance | Count |
|---|-------------------------------------------------------------|---------|---------|------|------------------|----------|-------|
| 1 | Presents course material effectively | 5.00 | 5.00 | 5.00 | 0.00 | 0.00 | 5 |
| 2 | Explains clearly | 4.00 | 5.00 | 4.80 | 0.40 | 0.16 | 5 |
| 3 | Assignments and readings promote learning | 3.00 | 5.00 | 4.40 | 0.80 | 0.64 | 5 |
| 4 | Exams and assignments are representative of course material | 4.00 | 5.00 | 4.60 | 0.49 | 0.24 | 5 |

| # | Question | Below Expectations (explain) | | Improvement Needed (explain) | | Satisfactory | | Good | | Superior | | Total |
|---|-------------------------------------------------------------|------------------------------------|---|------------------------------------|---|--------------|---|--------|---|----------|---|-------|
| 1 | Presents course material effectively | 0.00% | 0 | 0.00% | 0 | 0.00% | 0 | 0.00% | 0 | 100.00% | 5 | 5 |
| 2 | Explains clearly | 0.00% | 0 | 0.00% | 0 | 0.00% | 0 | 20.00% | 1 | 80.00% | 4 | 5 |
| 3 | Assignments and readings promote learning | 0.00% | 0 | 0.00% | 0 | 20.00% | 1 | 20.00% | 1 | 60.00% | 3 | 5 |
| 4 | Exams and assignments are representative of course material | 0.00% | 0 | 0.00% | 0 | 0.00% | 0 | 40.00% | 2 | 60.00% | 3 | 5 |

3 - Relationship with Students

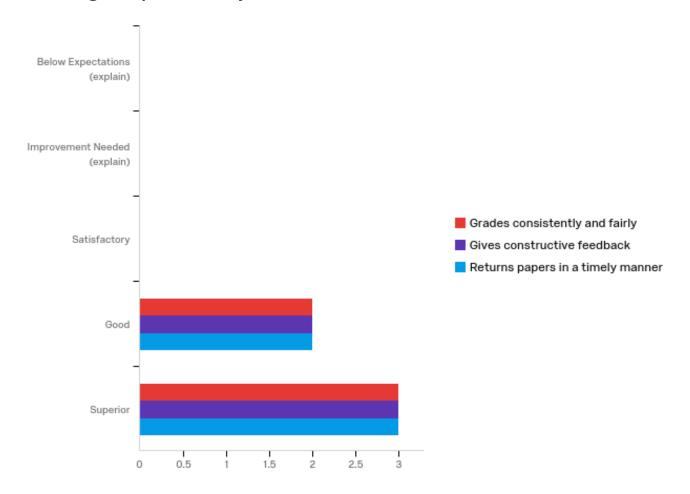


| # | Field | Minimum | Maximum | Mean | Std Deviation | Variance | Count |
|---|----------------------------------------------------------|---------|---------|------|------------------|----------|-------|
| 1 | Interested in student's understanding of course material | 4.00 | 5.00 | 4.80 | 0.40 | 0.16 | 5 |

| # | Question | Below Expectation (explain) | | Improvement Needed (explain) | | Satisfactory | | Good | | Superior | | Total |
|---|----------------------------------------------------------|-----------------------------------|---|------------------------------------|---|--------------|---|--------|---|----------|---|-------|
| 1 | Interested in student's understanding of course material | 0.00% | 0 | 0.00% | 0 | 0.00% | 0 | 20.00% | 1 | 80.00% | 4 | 5 |
| 2 | Is available to students at office hours | 0.00% | 0 | 0.00% | 0 | 0.00% | 0 | 40.00% | 2 | 60.00% | 3 | 5 |

4 - Grading of Papers and Projects

2



| # | Field | Minimum | Maximum | Mean | Std Deviation | Variance | Count |
|---|--------------------------------|---------|---------|------|---------------|----------|-------|
| 1 | Grades consistently and fairly | 4.00 | 5.00 | 4.60 | 0.49 | 0.24 | 5 |