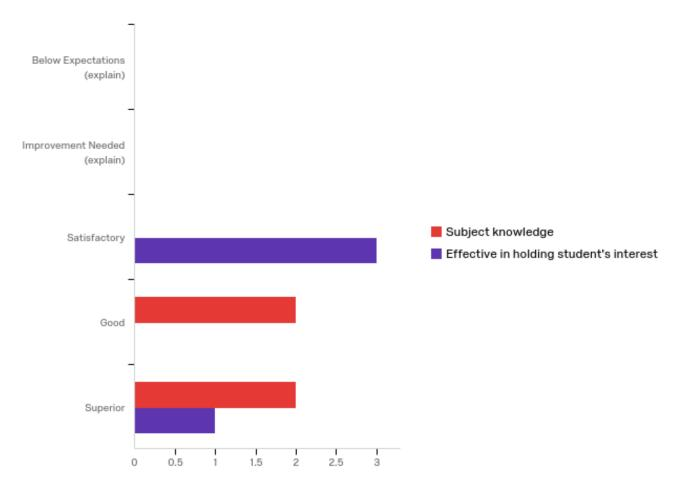
### USP 191 Fall 2018 Wartell, Julie

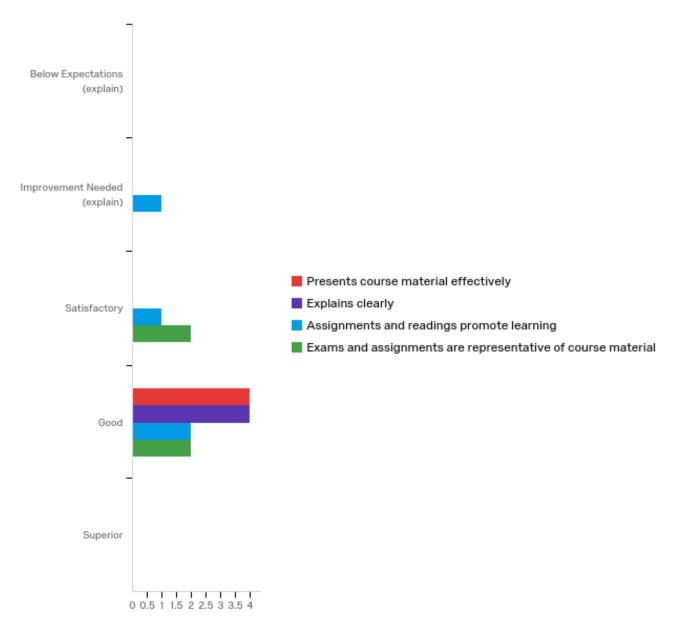
## **1** - Handling of Lecture



#	Field	Minimum	Maximum	Mean	Std Deviation	Variance	Count
1	Subject knowledge	4.00	5.00	4.50	0.50	0.25	4
2	Effective in holding student's interest	3.00	5.00	3.50	0.87	0.75	4

#	Question	Below Expectations (explain)		Improvement Needed (explain)		Satisfactory		Good		Superior		Total
1	Subject knowledge	0.00%	0	0.00%	0	0.00%	0	50.00%	2	50.00%	2	4
2	Effective in holding student's interest	0.00%	0	0.00%	0	75.00%	3	0.00%	0	25.00%	1	4

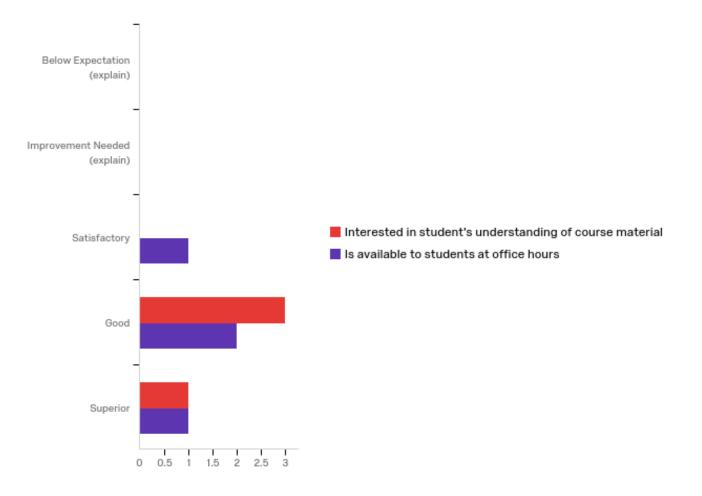
#### 2 - Preparation & Presentation of Subject Matter



#	Field	Minimum	Maximum	Mean	Std Deviation	Variance	Count
1	Presents course material effectively	4.00	4.00	4.00	0.00	0.00	4
2	Explains clearly	4.00	4.00	4.00	0.00	0.00	4
3	Assignments and readings promote learning	2.00	4.00	3.25	0.83	0.69	4
4	Exams and assignments are representative of course material	3.00	4.00	3.50	0.50	0.25	4

#	Question	Below Expectations (explain)		Improvement Needed (explain)		Satisfactory		Good		Superior		Total
1	Presents course material effectively	0.00%	0	0.00%	0	0.00%	0	100.00%	4	0.00%	0	4
2	Explains clearly	0.00%	0	0.00%	0	0.00%	0	100.00%	4	0.00%	0	4
3	Assignments and readings promote learning	0.00%	0	25.00%	1	25.00%	1	50.00%	2	0.00%	0	4
4	Exams and assignments are representative of course material	0.00%	0	0.00%	0	50.00%	2	50.00%	2	0.00%	0	4

# 3 - Relationship with Students

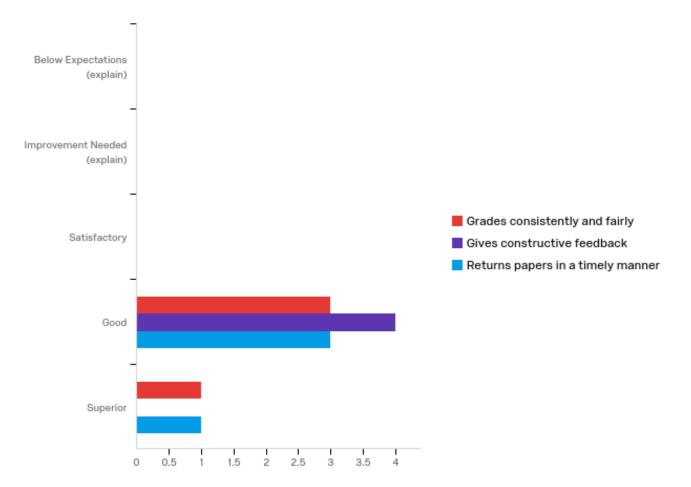


#	Field	Minimum	Maximum	Mean	Std Deviation	Variance	Count
1	Interested in student's understanding of course material	4.00	5.00	4.25	0.43	0.19	4

2 Is available to students at office hours	3.00	5.00	4.00	0.71	0.50	4
--	------	------	------	------	------	---

#	Question	Below Expectation (explain)		Improvement Needed (explain)		Satisfactory		Good		Superior		Total
1	Interested in student's understanding of course material	0.00%	0	0.00%	0	0.00%	0	75.00%	3	25.00%	1	4
2	Is available to students at office hours	0.00%	0	0.00%	0	25.00%	1	50.00%	2	25.00%	1	4

## 4 - Grading of Papers and Projects



#	Field	Minimum	Maximum	Mean	Std Deviation	Variance	Count
1	Grades consistently and fairly	4.00	5.00	4.25	0.43	0.19	4