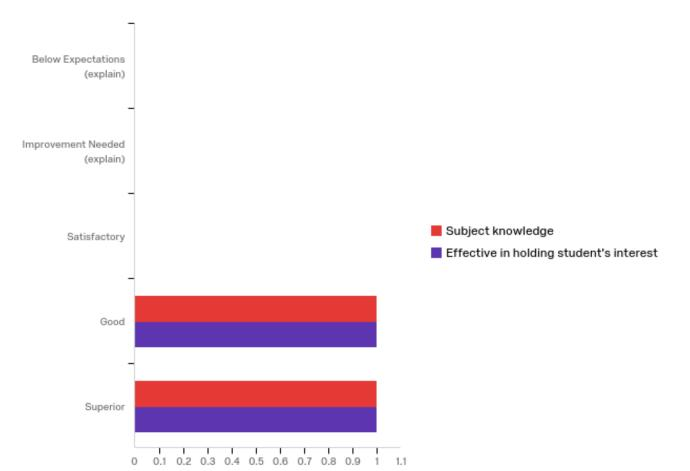
USP 177 Fall 2018 Peerson, Susan

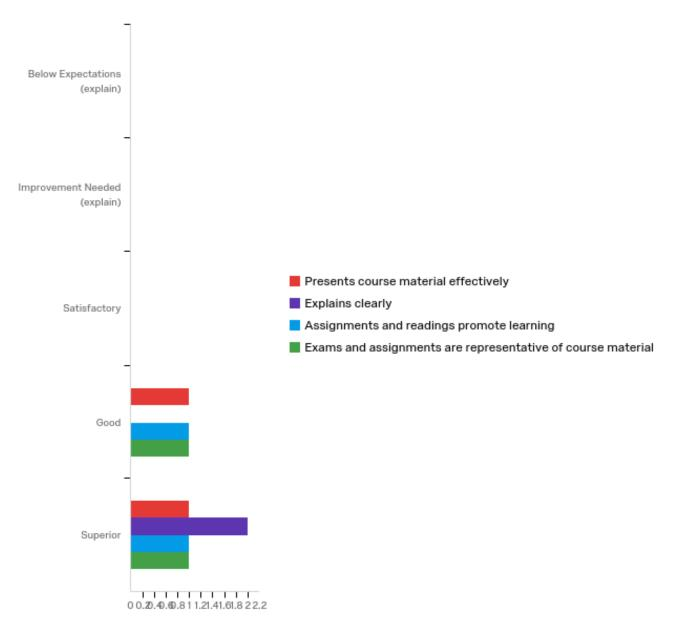
1 - Handling of Lecture



#	Field	Minimum	Maximum	Mean	Std Deviation	Variance	Count
1	Subject knowledge	4.00	5.00	4.50	0.50	0.25	2
2	Effective in holding student's interest	4.00	5.00	4.50	0.50	0.25	2

#	Question	Below Expectations (explain)		Improvement Needed (explain)		Satisfactory		Good		Superior		Total
1	Subject knowledge	0.00%	0	0.00%	0	0.00%	0	50.00%	1	50.00%	1	2
2	Effective in holding student's interest	0.00%	0	0.00%	0	0.00%	0	50.00%	1	50.00%	1	2

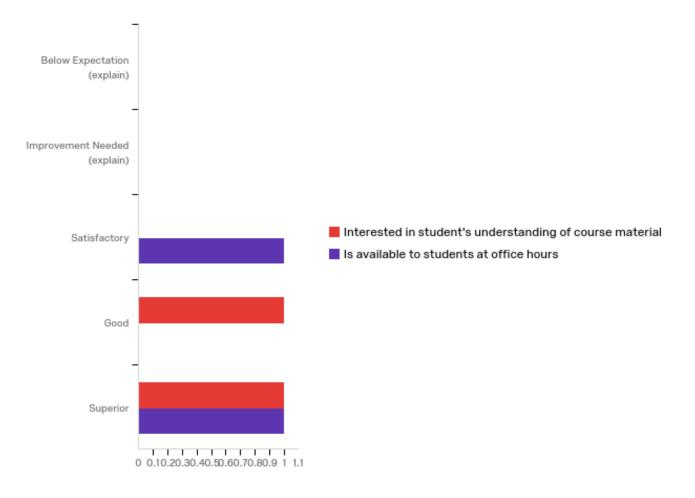
2 - Preparation & Presentation of Subject Matter



#	Field	Minimum	Maximum	Mean	Std Deviation	Variance	Count
1	Presents course material effectively	4.00	5.00	4.50	0.50	0.25	2
2	Explains clearly	5.00	5.00	5.00	0.00	0.00	2
3	Assignments and readings promote learning	4.00	5.00	4.50	0.50	0.25	2
4	Exams and assignments are representative of course material	4.00	5.00	4.50	0.50	0.25	2

#	Question	Below Expectations (explain)		Improvement Needed (explain)		Satisfactory		Good		Superior		Total
1	Presents course material effectively	0.00%	0	0.00%	0	0.00%	0	50.00%	1	50.00%	1	2
2	Explains clearly	0.00%	0	0.00%	0	0.00%	0	0.00%	0	100.00%	2	2
3	Assignments and readings promote learning	0.00%	0	0.00%	0	0.00%	0	50.00%	1	50.00%	1	2
4	Exams and assignments are representative of course material	0.00%	0	0.00%	0	0.00%	0	50.00%	1	50.00%	1	2

3 - Relationship with Students

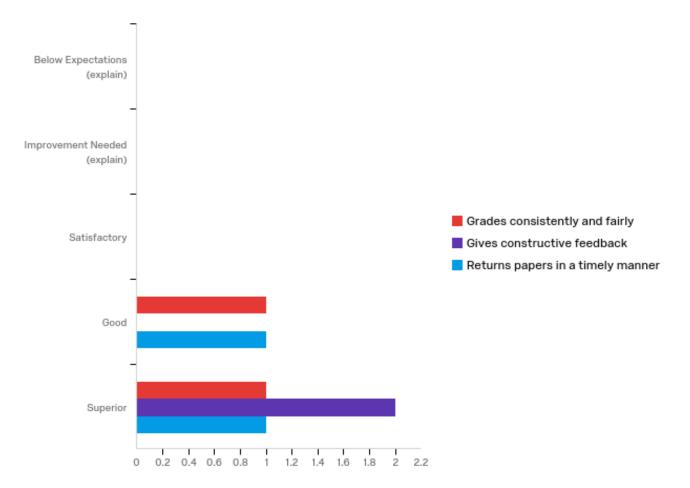


#	Field	Minimum	Maximum	Mean	Std Deviation	Variance	Count
1	Interested in student's understanding of course material	4.00	5.00	4.50	0.50	0.25	2

2 Is available to students at office hours	3.00	5.00	4.00	1.00	1.00	2
--	------	------	------	------	------	---

#	Question	Below Expectation (explain)		Improvement Needed (explain)		Satisfactory		Good		Superior		Total
1	Interested in student's understanding of course material	0.00%	0	0.00%	0	0.00%	0	50.00%	1	50.00%	1	2
2	Is available to students at office hours	0.00%	0	0.00%	0	50.00%	1	0.00%	0	50.00%	1	2

4 - Grading of Papers and Projects



#	Field	Minimum	Maximum	Mean	Std Deviation	Variance	Count
1	Grades consistently and fairly	4.00	5.00	4.50	0.50	0.25	2