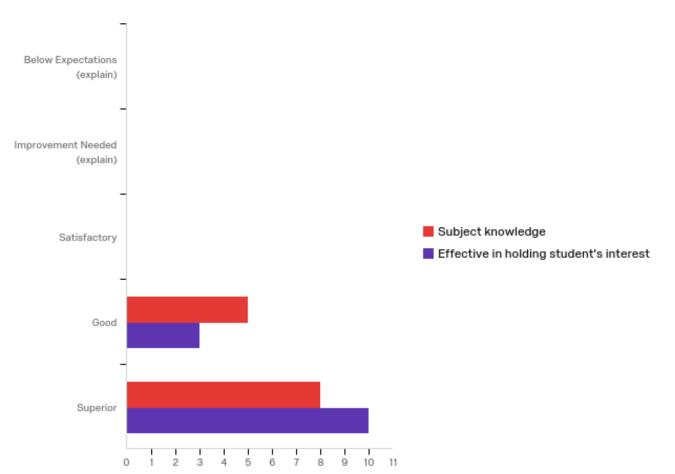
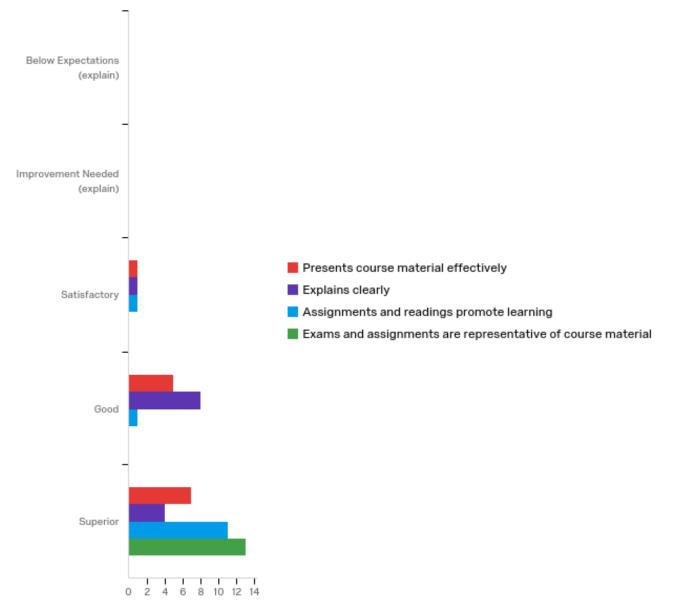
### USP 175\_WI19 Peerson, Susan

### 1 - Handling of Lecture



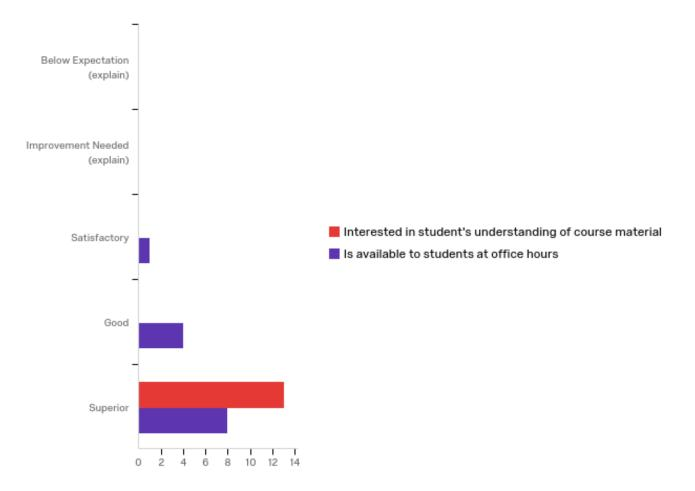
| # | Question   | Below<br>Expectations<br>(explain) |   | Improvement<br>Needed<br>(explain) |   | Satisfactory |   | Good   |   | Superior |    | Total |
|---|--|------------------------------------|---|------------------------------------|---|--------------|---|--------|---|----------|----|-------|
| 1 | Subject<br>knowledge                             | 0.00%                              | 0 | 0.00%                              | 0 | 0.00%        | 0 | 38.46% | 5 | 61.54%   | 8  | 13    |
| 2 | Effective in<br>holding<br>student's<br>interest | 0.00%                              | 0 | 0.00%                              | 0 | 0.00%        | 0 | 23.08% | 3 | 76.92%   | 10 | 13    |

# 2 - Preparation & Presentation of Subject Matter



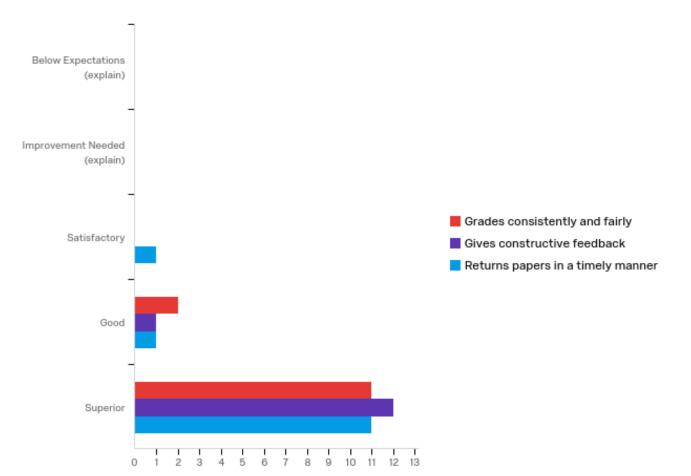
| # | Question   | Below<br>Expectations<br>(explain) |   | Improvement<br>Needed<br>(explain) |   | Satisfactory |   | Good   |   | Superior |    | Total |
|---|--|------------------------------------|---|------------------------------------|---|--------------|---|--------|---|----------|----|-------|
| 1 | Presents course<br>material<br>effectively                           | 0.00%                              | 0 | 0.00%                              | 0 | 7.69%        | 1 | 38.46% | 5 | 53.85%   | 7  | 13    |
| 2 | Explains clearly   | 0.00%                              | 0 | 0.00%                              | 0 | 7.69%        | 1 | 61.54% | 8 | 30.77%   | 4  | 13    |
| 3 | Assignments and<br>readings<br>promote learning                      | 0.00%                              | 0 | 0.00%                              | 0 | 7.69%        | 1 | 7.69%  | 1 | 84.62%   | 11 | 13    |
| 4 | Exams and<br>assignments are<br>representative of<br>course material | 0.00%                              | 0 | 0.00%                              | 0 | 0.00%        | 0 | 0.00%  | 0 | 100.00%  | 13 | 13    |

# 3 - Relationship with Students



| # | Question  | Below<br>Expectation<br>(explain) |   | Improvement<br>Needed<br>(explain) |   | Satisfactory |   | Good   |   | Superior |    | Total |
|---|---|-----------------------------------|---|------------------------------------|---|--------------|---|--------|---|----------|----|-------|
| 1 | Interested in<br>student's<br>understanding of<br>course material | 0.00%                             | 0 | 0.00%                              | 0 | 0.00%        | 0 | 0.00%  | 0 | 100.00%  | 13 | 13    |
| 2 | Is available to students at office hours                          | 0.00%                             | 0 | 0.00%                              | 0 | 7.69%        | 1 | 30.77% | 4 | 61.54%   | 8  | 13    |

# 4 - Grading of Papers and Projects



| # | Question                                | Below<br>Expectations<br>(explain) |   | Improvement<br>Needed<br>(explain) |   | Satisfactory |   | Good   |   | Superior |    | Total |
|---|---|------------------------------------|---|------------------------------------|---|--------------|---|--------|---|----------|----|-------|
| 1 | Grades<br>consistently<br>and fairly    | 0.00%                              | 0 | 0.00%                              | 0 | 0.00%        | 0 | 15.38% | 2 | 84.62%   | 11 | 13    |
| 2 | Gives<br>constructive<br>feedback       | 0.00%                              | 0 | 0.00%                              | 0 | 0.00%        | 0 | 7.69%  | 1 | 92.31%   | 12 | 13    |
| 3 | Returns papers<br>in a timely<br>manner | 0.00%                              | 0 | 0.00%                              | 0 | 7.69%        | 1 | 7.69%  | 1 | 84.62%   | 11 | 13    |