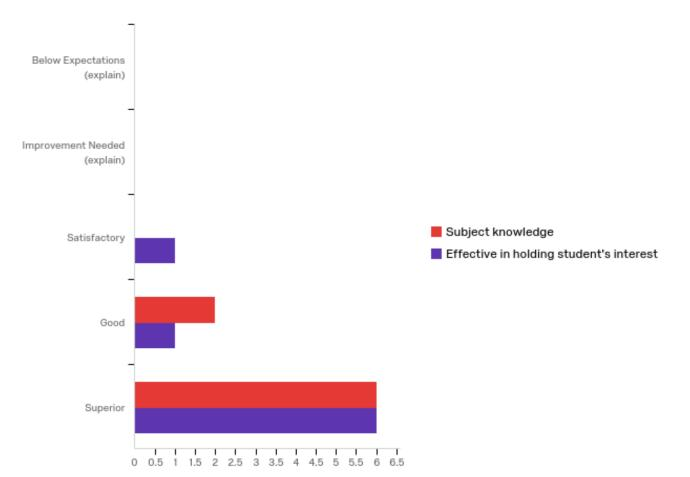
USP 144 Fall 2018 Lewis, Leslie

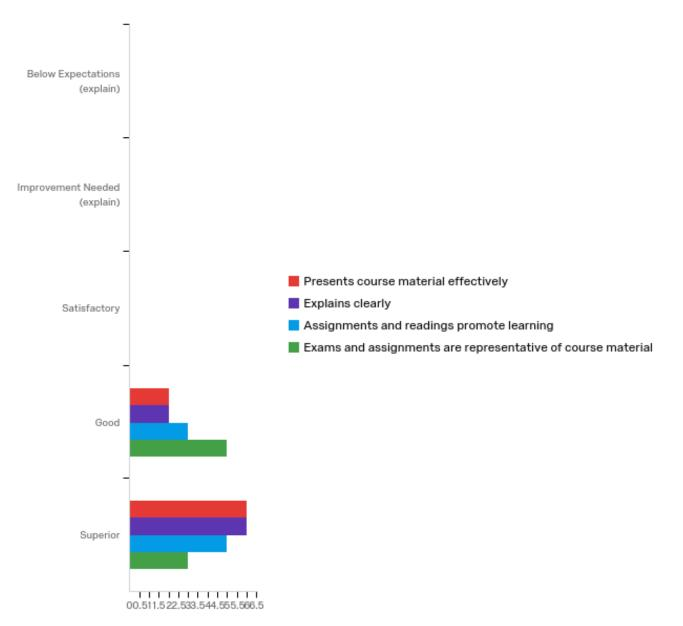
Handling of Lecture



#	Field	Minimum	Maximum	Mean	Std Deviation	Variance	Count
1	Subject knowledge	4.00	5.00	4.75	0.43	0.19	8
2	Effective in holding student's interest	3.00	5.00	4.63	0.70	0.48	8

#	Question	Below Expectations (explain)		Improvement Needed (explain)		Satisfactory		Good		Superior		Total
1	Subject knowledge	0.00%	0	0.00%	0	0.00%	0	25.00%	2	75.00%	6	8
2	Effective in holding student's interest	0.00%	0	0.00%	0	12.50%	1	12.50%	1	75.00%	6	8

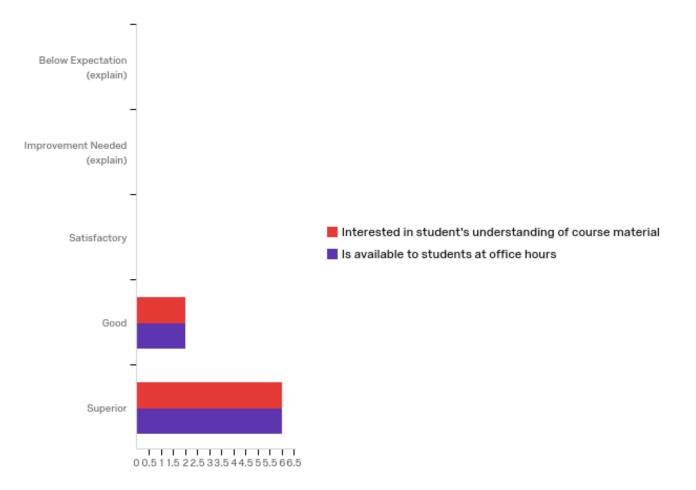
Preparation & Presentation of Subject Matter



#	Field	Minimum	Maximum	Mean	Std Deviation	Variance	Count
1	Presents course material effectively	4.00	5.00	4.75	0.43	0.19	8
2	Explains clearly	4.00	5.00	4.75	0.43	0.19	8
3	Assignments and readings promote learning	4.00	5.00	4.63	0.48	0.23	8
4	Exams and assignments are representative of course material	4.00	5.00	4.38	0.48	0.23	8

#	Question	Below Expectations (explain)		Improvement Needed (explain)		Satisfactory		Good		Superior		Total
1	Presents course material effectively	0.00%	0	0.00%	0	0.00%	0	25.00%	2	75.00%	6	8
2	Explains clearly	0.00%	0	0.00%	0	0.00%	0	25.00%	2	75.00%	6	8
3	Assignments and readings promote learning	0.00%	0	0.00%	0	0.00%	0	37.50%	3	62.50%	5	8
4	Exams and assignments are representative of course material	0.00%	0	0.00%	0	0.00%	0	62.50%	5	37.50%	3	8

3 - Relationship with Students

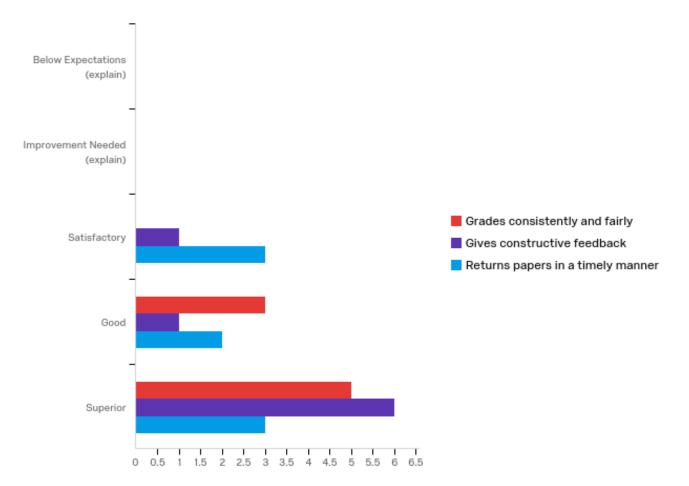


#	Field	Minimum	Maximum	Mean	Std Deviation	Variance	Count
1	Interested in student's understanding of course material	4.00	5.00	4.75	0.43	0.19	8

2 Is available to students at office hours	4.00	5.00	4.75	0.43	0.19	8
--	------	------	------	------	------	---

#	Question	Below Expectation (explain)		Improvement Needed (explain)		Satisfactory		Good		Superior		Total
1	Interested in student's understanding of course material	0.00%	0	0.00%	0	0.00%	0	25.00%	2	75.00%	6	8
2	Is available to students at office hours	0.00%	0	0.00%	0	0.00%	0	25.00%	2	75.00%	6	8

4 - Grading of Papers and Projects



#	Field	Minimum	Maximum	Mean	Std Deviation	Variance	Count
1	Grades consistently and fairly	4.00	5.00	4.63	0.48	0.23	8